Tmax molded case circuit-breakers Tmax T4

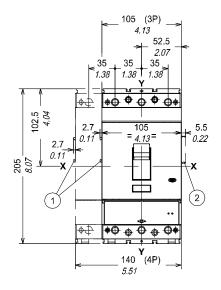
Compliance with Standards						
UL489						
CSA C22.2 No. 5.1						
IEC 60947-2						
EC Directive:						
- "Low voltage directives" (LVD) no. 73/23 FFC						
- "Electromagnetic compatibility directive" (EMC) no. 89/336 EEC						

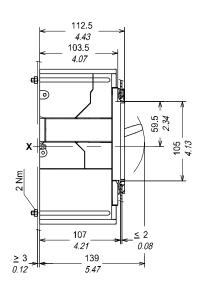


Type of circuit-breaker						Tmax T4						
Frame							250		,			
Rated ultima	ate short-circuit bre		lcu		N	S	Н	L	V			
	(AC) 50-60 Hz 2	.	·····•	[kA]	65	100	150	200	200			
	(AC) 50-60 Hz 2	· · · · · · · · · · · · · · · · · · ·	·····•	[kA]		<u> </u>		_				
	(AC) 50-60 Hz 3	.	.	[kA]		<u> </u>						
	(AC) 50-60 Hz 480 V			[kA]	25	35	65	100	150			
	(AC) 50-60 Hz 600Y/347 V		·····•	[kA]	-		_		-			
	(AC) 50-60 Hz 600 V			[kA]	18	25	35	65	100			
	(DC) 250 V-2 poles in series (DC) 500 V-2 poles in series			[kA]		-	-	-				
	***************************************	.	·····•	[kA]	25	35	50	65	100			
	(DC) 500 V-3 po	· · · · · · · · · · · · · · · · · · ·	·····•	[kA]	-	-	-	-				
(DC) 600 V-3 poles in series [kA]				16	25	35	50	65				
mp units.	T fixed, M fixed (10vln) TMF					•					
	T adj., M fixed (1						•					
Thermomagn	eticT adj., M adj. (5	.	· · · · · • · · · · · · • · · · · • · · · ·				•	•	•			
oag.	T adj., M fixed (3						•					
	T adj., M adj. (2.		·····•			·•·····		•	• • • • • • • • • • • • • • • • • • • •			
Magnetic onl			·····•					•	• • • • • • • • • • • • • • • • • • • •			
	PR221DS		·····•				•	•••••	•••••			
Electronic	PR222DS/P	PR222DS/P				•						
	PR222DS/PD-A	······	· · · · · · · · · · · · · · · · · · ·		•							
Versions				F-P-W								
	Fixed (F)				F-FC CuAl							
Terminals	Plug-in (P)					F-FC CuAl EF-ES-R						
	Withdrawable (W)					F-FC CuAl						
Fiving on DIA		,				l	EF-ES-F	<u> </u>	•			
Fixing on DIN	•••••					•••••	<u>-</u>	• • • • • • • • • • • • • • • • • • • •	•			
Mechanical li	fe	[No. operatio	ns /hourly	oper.]		20	0000/2	40	•			
Electrical life	(at 415 V)	[No. operatio	ns /hourly	oper.]		8	8000/12	20	. *****************			
			W	[mm]			105/140	0	• • • • • • • • • • • • • • • • • • • •			
Basic fixed d	imensions	3/4 pole	D	[mm]	103.5/103.5							
	······		Н	[mm]			205/20	5				
Weights	fixed	3/4 pole		[kg]		2.35/3.05						
	plug-in	3/4 pole	le [kg]			3.6/4.65						
	Withdrawable	3/4 pole		[kg]			3.85/4.9	9				

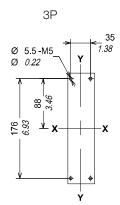
Tmax molded case circuit-breakers Dimensions T4 series

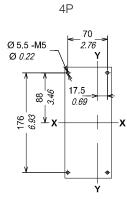
Overall dimensions T4





Drilling template for support sheet





Contact us

Canada

ABB Inc.
Low Voltage Products
2117 – 32nd Avenue
Lachine, QC, CANADA H8T 3J1
Tel: 514-420-3100

Tel.: 514-420-3100 Fax: 514-420-3137

Toll Free: 1-800-567-0283

www.abb.ca

While all care has been taken to ensure that the information contained in this publication is correct, no responsibility can be accepted for any inaccuracy. The Company reserves the right to alter or modify the information contained herein at any time in the light of technical or other developments. Technical specifications are valid under normal operating conditions only. The Company does not accept any responsibility for any misuse of the product and cannot be held liable for indirect or consequential damages.

© Copyright 2011 ABB Inc. All rights reserved.



