SIEMENS

Data sheet

3SU1400-1AA10-1EA0




Contact module with 2 contact elements, 2 NC, screw terminal, for front plate mounting

product brand name	SIRIUS ACT	
product designation	Contact module	
product type designation	3SU1	
Contact block/ lampholder		
socket design	other	
General technical data		
product function positive opening	Yes	
insulation voltage rated value	500 V	
degree of pollution	3	
type of voltage		
 of the operating voltage 	AC/DC	
 of the input voltage 	AC/DC	
surge voltage resistance rated value	6 kV	
protection class IP		
of the enclosure	IP40	
of the terminal	IP20, clamping screw tightened	
shock resistance		
 according to IEC 60068-2-27 	sinusoidal half-wave 15g / 11 ms	
 for railway applications according to EN 61373 	Category 1, Class B	
vibration resistance		
according to IEC 60068-2-6	10 500 Hz: 5g	
 for railway applications according to EN 61373 	Category 1, Class B	
operating frequency maximum	3 600 1/h	
mechanical service life (operating cycles) typical	10 000 000	
electrical endurance (operating cycles) typical	10 000 000	
thermal current	10 A	
reference code according to IEC 81346-2	S	
continuous current of the C characteristic MCB	10 A	
Substance Prohibitance (Date)	10/01/2014	
operating voltage		
• at AC		
— at 50 Hz rated value	5 500 V	
— at 60 Hz rated value	5 500 V	
at DC rated value	5 500 V	
Power Electronics		
contact reliability	One maloperation per 100 million (17 V, 5 mA), one maloperation per 10 million (5 V, 1 mA)	
Auxiliary circuit		
design of the contact of auxiliary contacts	Silver alloy	
number of NC contacts for auxiliary contacts	2	

• lagging switching

0

number of NO contacts for auxiliary contacts	0
 leading contact 	0
operational current at AC-12	
at 24 V rated value	10 A
at 48 V rated value	10 A
at 110 V rated value	10 A
 at 230 V rated value 	8 A
 at 400 V rated value 	8 A
operational current at AC-15	
 at 24 V rated value 	6 A
 at 48 V rated value 	6 A
 at 110 V rated value 	6 A
 at 230 V rated value 	6 A
 at 400 V rated value 	3 A
 at 500 V rated value 	1.4 A
operational current at DC-12	
at 24 V rated value	10 A
 at 48 V rated value 	5 A
 at 110 V rated value 	2.5 A
 at 230 V rated value 	1 A
at 400 V rated value	0.3 A
at 500 V rated value	0.3 A
operational current at DC-13	
at 24 V rated value	3 A
at 48 V rated value	1.5 A
at 110 V rated value	0.7 A
at 230 V rated value	0.3 A
at 400 V rated value	0.1 A
at 500 V rated value	0.1 A
Connections/ Terminals	
type of electrical connection	screw-type terminals
type of connectable conductor cross-sections	Solon type terminals
solid with core end processing	2x (0.5 0.75 mm²)
solid without core end processing	2x (1.0 1.5 mm²)
finely stranded with core end processing	2x (0.5 1.5 mm²)
finely stranded with ordered and processing	2x (1,0 1,5 mm²)
at AWG cables	2x (1,0 1,0 1) 2x (18 14)
tightening torque with screw-type terminals	0.8 0.9 N·m
	0.0 0.9 N III
Ambient conditions	
ambient temperature	
during operation	-25 +70 °C
• during storage	-40 +80 °C
environmental category during operation according to IEC 60721	3M6, 3S2, 3B2, 3C3 (without salt spray), 3K6 (with relative humidity of 10 95%, no condensation in operation permitted)
	10 95 %, 110 condensation in operation permitted)
Installation/ mounting/ dimensions	
fastening method	front plate mounting
of modules and accessories	Front plate mounting
height	34 mm
width	9.8 mm
depth	49.7 mm
suitability for integration	
plastic enclosure	No
metal enclosure	No
Certificates/ approvals	







Confirmation





<u>KC</u>







Type Test Certificates/Test Report

Special Test Certific-<u>ate</u>



Marine / Shipping

other

Environment









Confirmation

Environmental Confirmations

Further information

Information on the packaging

https://support.industry.siemens.com/cs/ww/en/view/109813875

Information- and Downloadcenter (Catalogs, Brochures,...)

https://www.siemens.com/ic10

Industry Mall (Online ordering system)

https://mall.industry.siemens.com/mall/en/en/Catalog/product?mlfb=3SU1400-1AA10-1EA0

Cax online generator

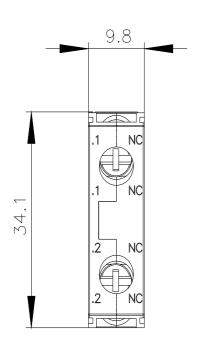
http://support.automation.siemens.com/WW/CAXorder/default.aspx?lang=en&mlfb=3SU1400-1AA10-1EA0

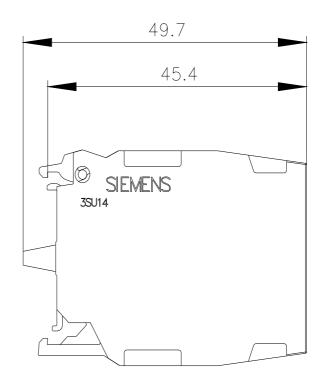
Service&Support (Manuals, Certificates, Characteristics, FAQs,...)

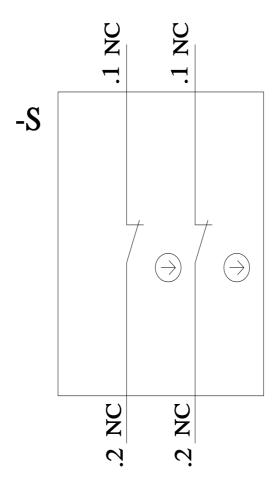
https://support.industry.siemens.com/cs/ww/en/ps/3SU1400-1AA10-1EA0

Image database (product images, 2D dimension drawings, 3D models, device circuit diagrams, EPLAN macros, ...)

http://www.automation.siemens.com/bilddb/cax_de.aspx?mlfb=3SU1400-1AA10-1EA0&lang=en







last modified: 3/9/2022 🖸