SIEMENS

Data sheet 3RV1011-1AA10



Circuit breaker size S00 for motor protection, CLASS 10 A-release 1.1...1.6 A N-release 21 A Screw terminal Standard switching capacity

product designation design of the product product type designation General technical data size of the circuit-breaker size of contactor can be combined company-specific product extension auxiliary switch yes power loss [W] for rated value of the current at AC in hot operating state at AC in hot operating state per pole at AC in hot operating hot operation in the per pole at AC in hot operating hot of the state value in the per pole at AC in hot operating hot of the state value in the per pole at AC in hot operation in the per pole at AC in hot operation in the per pole at AC in hot operation in the per pole at AC in hot operating hot of the state value in the per pole at AC in hot operating hot of the per pole at AC in hot operating hot of the per pole at AC in hot operating hot operation in the per pole at AC in hot operating hot operation in	product brand name	SIRIUS
design of the product product type designation 3RV1 size of the circuit-breaker size of the circuit-breaker size of the circuit-breaker size of contactor can be combined company-specific product extension auxiliary switch yes power loss [W] for rated value of the current at AC in hot operating state At AC in hot operating state per pole insulation voltage with degree of pollution 3 at AC rated value surge voltage resistance rated value surge voltage resistance rated value 6 kV mechanical service life (operating cycles) of the main contacts typical of auxiliary contacts typical lectrical endurance (operating cycles) typical vipe of protection according to ATEX directive 2014/34/EU perificate of sultability according to ATEX directive 20	-	
product type designation General technical data size of the circuit-breaker size of contactor can be combined company-specific product extension auxiliary switch power loss [W] for rated value of the current • at AC in hot operating state • at AC in hot operating state per pole • at AC in hot operating state per pole • at AC in hot operating state per pole insulation voltage with degree of pollution 3 at AC rated value surge voltage resistance rated value 6 kV mechanical service life (operating cycles) • of the main contacts typical • of auxiliary contacts typical • of auxiliary contacts typical lectrical endurance (operating cycles) typical lectrical endurance (operating cycles) typical lype of protection according to ATEX directive 2014/34/EU EXILIQ GD certificate of suitability according to TEX directive 2014/34/EU DMT 02 ATEX F 001 reference code according to IEC 81346-2 Q Substance Prohibitance (Date) Ambient conditions installation altitude at height above sea level maximum ambient temperature • during operation • during storage • during transport relative humidity during operation Adding transport relative humidity during operation Adin circuit number of poles for main current circuit adjustable current response value current of the current-dependent overload release operating voltage • rated value • at AC-3 rated value maximum • at AC-3e rated value maximum • at AC-3e rated value maximum • at AC-3e rated value maximum • operating frequency rated value operational current 1.6 A		
Size of the circuit-breaker size of contactor can be combined company-specific product extension auxiliary switch e at AC in hot operating state at AC in hot operating state per pole at AC in hot operating state per pole surge voltage resistance rated value mechanical service life (operating cycles) of the main contacts typical of auxiliary contacts typical lectrical endurance (operating cycles) typical electrical endurance (operating cycles) typical lectrical endurance (operating cycles) typical electrical endurance (operating cycles) typical type of protection according to ATEX directive 2014/34/EU certificate of suitability according to ATEX directive 2014/34/EU certificate of suitability according to ATEX directive 2014/34/EU certificate of suitability according to IEC 81346-2 Q Substance Prohibitance (Date) Ambient conditions installation attitude at height above sea level maximum ambient temperature during operation during potration during storage during transport relative humidity during operation 10 95 % Main circuit number of poles for main current circuit adjustable current response value current of the current-dependent overload release operating voltage at AC-3 rated value maximum e at AC-3 rated value maximum e at AC-3 rated value maximum e) operating frequency rated value operational current rated value operational current rated value operational current rated value operational current		·
size of the circuit-breaker size of contactor can be combined company-specific soo product extension auxiliary switch yes power loss [W] for rated value of the current • at AC in hot operating state • at AC in hot operating state per pole insulation voltage with degree of pollution 3 at AC rated value surge voltage resistance rated value • of word main centract stypical • of dauxiliary contacts typical • of auxiliary contacts typical • of auxiliary contacts typical • of auxiliary contacts typical • of protection according to ATEX directive 2014/34/EU berifficate of suitability according to ATEX directive 2014/34/EU certificate of suitability according to ICE 81346-2 Q Substance Prohibitance (Date) • during operation • during storage • during transport • during storage • during transport -50 +80 °C • during transport -50 +80 °C • during transport -50 +80 °C • aduring voltage • rated value • at AC-3 rated value maximum • operating frequency rated value opperational current operational current -60 V -60 V -60 C -60 V -60 C -60		
size of contactor can be combined company-specific product extension auxiliary switch power loss [M] for rated value of the current • at AC in hot operating state • at AC in hot operating state per pole insulation voltage with degree of pollution 3 at AC rated value 680 V surge voltage resistance rated value 6 ktv mechanical service life (operating cycles) • of the main contacts typical of auxiliary contacts typical lectrical endurance (operating cycles) typical 100 000 type of protection according to ATEX directive 2014/34/EU type of protection according to ATEX directive 2014/34/EU certificate of suitability according to ATEX directive 2014/34/EU Quistance Prohibitance (Date) Ambient conditions installation altitude at height above sea level maximum ambient temperature • during operation • during storage • during transport relative humidity during operation 10 95 % Main circuit number of poles for main current circuit adjustable current response value current of the current-dependent overload release operating voltage • rated value • at AC-3 rated value maximum • at AC-3 rated value maximum • at AC-3 rated value maximum • operation fourent current red value • operational current teted value • operational current red value • operational current value • operational current red value operational current red value operational current cered value operational current cered value operational current		SOO
product extension auxiliary switch power loss [W] for rated value of the current		
power loss [W] for rated value of the current at AC in hot operating state at AC in hot operating state pole at AC in hot operating state per pole insulation voltage with degree of pollution 3 at AC rated value surge voltage resistance rated value 6 kV mechanical service life (operating cycles) of the main contacts typical of auxiliary contacts typical lectrical endurance (operating cycles) typical electrical endurance (operating to ATEX directive 2014/34/EU certificate of suitability according to ATEX directive 2014/34/EU reference code according to EC 81346-2 Q Substance Prohibitance (Date) Ambient conditions installation altitude at height above sea level maximum ambient temperature of uring operation during operation during storage during transport elowing inansport relative humidity during operation 10		
at AC in hot operating state at AC in hot operating state per pole at AC in hot operating state per pole insulation voltage with degree of pollution 3 at AC rated value foo V surge voltage resistance rated value mechanical service life (operating cycles) of the main contacts typical of auxiliary contacts typical electrical endurance (operating cycles) typical type of protection according to ATEX directive 2014/34/EU gertificate of suitability according to ATEX directive 2014/34/EU certificate of suitability according to ATEX directive 2014/34/EU certificate of suitability according to IEC 81346-2 Q Substance Prohibitance (Date) Ambient conditions installation altitude at height above sea level maximum ambient temperature of during operation of ulring storage of ulring transport relative humidity during operation Main circuit number of poles for main current circuit adjustable current response value current of the current-dependent overload release operating voltage operating voltage operating voltage at AC-3 a rated value maximum operating frequency rated value operational current 1.6 A operational current of the Current-dependent overload release operating frequency rated value operational current rated value operational current rated value operational current rated value operational current	<u> </u>	100
at AC in hot operating state per pole insulation voltage with degree of pollution 3 at AC rated value surge voltage resistance rated value of the main contacts typical of auxiliary contacts typical of auxiliary contacts typical leectrical endurance (operating cycles) typical type of protection according to ATEX directive 2014/34/EU EX II (2) GD certificate of suitability according to ATEX directive 2014/34/EU EX II (2) GD certificate of suitability according to ATEX directive 2014/34/EU preference code according to IEC 81346-2 Gubatance Prohibitance (Date) Ambient conditions installation altitude at height above sea level maximum ambient temperature ouring operation during storage ouring transport ctol+80 °C ouring transport relative humidity during operation 10 95 % Main circuit number of poles for main current circuit adjustable current response value current of the current-dependent overload release operating voltage operating voltage operating voltage at AC-3 rated value maximum operational current rated value operational current operational current rated value operational current of the XV W operational current of the C c. 4. W operational current of the C c. 4. W operational current of the current-dependent overload release operating voltage operating frequency rated value operational current rated value operational current operational current of the C operational current of the C operational current of the C of NV of the AC-3 operated value operational current operational current operational current of the C of NV of the AC-3 operated value operational current operational current of the C of NV of NT DA TEX TEXT TO 0000 operational current of the C of NT DA TEXT TO 0000 operational current of the C of NT DA TEXT TO 0000 operational current of the C operational current		7 25 W
insulation voltage with degree of pollution 3 at AC rated value surge voltage resistance rated value mechanical service life (operating cycles) of the main contacts typical of auxiliary contacts typical lou 000 electrical endurance (operating cycles) typical type of protection according to ATEX directive 2014/34/EU EX II (2) GD certificate of suitability according to ATEX directive 2014/34/EU EX II (2) GD certificate of suitability according to ATEX directive 2014/34/EU DMT 02 ATEX F 001 reference code according to IEC 81346-2 Q Substance Prohibitance (Date) Ambient conditions installation altitude at height above sea level maximum ambient temperature of during operation of during operation of during storage of during transport relative humidity during operation Main circuit number of poles for main current circuit adjustable current response value current of the current-dependent overload release operating voltage orated value at AC-3 rated value maximum operating frequency rated value operating frequency rated value operating frequency rated value operating frequency rated value operational current rated value operational current 1.6 A operational current		
surge voltage resistance rated value mechanical service life (operating cycles) of the main contacts typical of auxiliary contacts typical lou 000 electrical endurance (operating cycles) typical type of protection according to ATEX directive 2014/34/EU certificate of suitability according to ATEX directive 2014/34/EU DMT 02 ATEX F 001 reference code according to IEC 81346-2 Q Substance Prohibitance (Date) 01/01/2013 Ambient conditions installation altitude at height above sea level maximum ambient temperature oluring operation -20 +60 °C oluring storage oluring storage during transport -50 +80 °C relative humidity during operation 10 95 % Main circuit number of poles for main current circuit adjustable current response value current of the current-dependent overload release operating voltage orated value at AC-3 rated value maximum operating frequency rated value operational current rated value operational current rated value operational current rated value operational current 1.6 A		
mechanical service life (operating cycles) • of the main contacts typical • of auxiliary contacts typical 100 000 electrical endurance (operating cycles) typical type of protection according to ATEX directive 2014/34/EU extilicate of suitability according to ATEX directive 2014/34/EU certificate of suitability according to ATEX directive 2014/34/EU more reference code according to IEC 81346-2 Substance Prohibitance (Date) Ambient conditions installation altitude at height above sea level maximum ambient temperature • during operation • during storage • during storage • during transport relative humidity during operation 10 95 % Main circuit number of poles for main current circuit adjustable current response value current of the current-dependent overload release operating voltage • rated value • at AC-3 rated value maximum 690 V operational current rated value 1.6 A		
of the main contacts typical of auxiliary contacts typical lelectrical endurance (operating cycles) typical lelectrical endurance (operating cycles) typical type of protection according to ATEX directive 2014/34/EU EX II (2) GD certificate of suitability according to ATEX directive 2014/34/EU DMT 02 ATEX F 001 reference code according to IEC 81346-2 Q Substance Prohibitance (Date) 01/01/2013 Ambient conditions installation allitude at height above sea level maximum ambient temperature oluring operation oluring storage oluring storage oluring transport relative humidity during operation 10 95 % Main circuit number of poles for main current circuit adjustable current response value current of the current-dependent overload release operating voltage orated value at AC-3 rated value maximum at AC-3 erated value maximum at AC-3 erated value maximum operational current rated value operational current rated value operational current rated value 1.6 A operational current rated value operational current rated value 1.6 A		
of auxiliary contacts typical electrical endurance (operating cycles) typical type of protection according to ATEX directive 2014/34/EU certificate of suitability according to ATEX directive 2014/34/EU put 02 ATEX F 001 reference code according to IEC 81346-2 Qu Substance Prohibitance (Date) Ambient conditions installation altitude at height above sea level maximum ambient temperature olduring operation during storage during transport relative humidity during operation 10 95 % Main circuit number of poles for main current circuit adjustable current response value current of the current-dependent overload release operating voltage rated value at AC-3 rated value maximum eparticular of the AC-3 rated value maximum operational current rated value operational current out 20 ATEX F 001 relative F 001 r		100 000
electrical endurance (operating cycles) typical type of protection according to ATEX directive 2014/34/EU extificate of suitability according to ATEX directive 2014/34/EU preference code according to IEC 81346-2 Q Substance Prohibitance (Date) Ambient conditions installation altitude at height above sea level maximum ambient temperature during operation during storage during transport elative humidity during operation Main circuit number of poles for main current circuit adjustable current response value current of the current-dependent overload release operating voltage e rated value at AC-3 rated value maximum especial current redevalue operational current rated value operational current 1.6 A	••	100 000
type of protection according to ATEX directive 2014/34/EU certificate of suitability according to ATEX directive 2014/34/EU preference code according to IEC 81346-2 Q Substance Prohibitance (Date) Ambient conditions installation altitude at height above sea level maximum ambient temperature • during operation • during storage • during transport elduring transport relative humidity during operation 10 95 % Main circuit number of poles for main current circuit adjustable current response value current of the current-dependent overload release operating voltage • rated value • at AC-3 rated value maximum • at AC-3e rated value maximum operational current rated value operational current rated value operational current rated value operational current rated value 1.6 A operational current		
certificate of suitability according to ATEX directive 2014/34/EU DMT 02 ATEX F 001 reference code according to IEC 81346-2 Q Substance Prohibitance (Date) 01/01/2013 Ambient conditions installation altitude at height above sea level maximum 2 000 m ambient temperature • during operation -20 +60 °C • during storage -50 +80 °C • during transport -50 +80 °C relative humidity during operation 10 95 % Main circuit number of poles for main current circuit 3 adjustable current response value current of the current-dependent overload release operating voltage • rated value 20 690 V • at AC-3 rated value maximum 690 V operational current rated value 50 60 Hz operational current rated value 1.6 A		
reference code according to IEC 81346-2 Q Substance Prohibitance (Date) 01/01/2013 Ambient conditions installation altitude at height above sea level maximum 2 000 m ambient temperature • during operation -20 +60 °C • during storage -50 +80 °C • during transport -50 +80 °C relative humidity during operation 10 95 % Main circuit number of poles for main current circuit 3 adjustable current response value current of the current-dependent overload release operating voltage • rated value 20 690 V • at AC-3 rated value maximum 690 V operating frequency rated value 50 60 Hz operational current rated value 1.6 A operational current rated value 1.6 A		
Substance Prohibitance (Date) Ambient conditions installation altitude at height above sea level maximum ambient temperature • during operation • during storage • during transport • during transport relative humidity during operation 10 95 % Main circuit number of poles for main current circuit adjustable current response value current of the current-dependent overload release operating voltage • rated value • at AC-3 rated value maximum • 690 V operating frequency rated value operational current rated value operational current rated value 1.6 A operational current rated value 1.6 A		Q
installation altitude at height above sea level maximum ambient temperature • during operation • during storage • during transport relative humidity during operation 10 95 % Main circuit number of poles for main current circuit adjustable current response value current of the current-dependent overload release operating voltage • rated value • at AC-3 rated value maximum • at AC-3e rated value maximum • operating frequency rated value operational current rated value operational current rated value 1.6 A operational current 1.6 A		01/01/2013
ambient temperature • during operation • during storage • during transport relative humidity during operation Main circuit number of poles for main current circuit adjustable current response value current of the current-dependent overload release operating voltage • rated value • at AC-3 rated value maximum • at AC-3e rated value maximum 690 V operating frequency rated value operational current rated value 1.6 A	Ambient conditions	
 during operation during storage during transport 50 +80 °C telative humidity during operation 10 95 % Main circuit number of poles for main current circuit adjustable current response value current of the current-dependent overload release operating voltage rated value at AC-3 rated value maximum at AC-3 rated value maximum 690 V at AC-3e rated value maximum 690 V operating frequency rated value 50 60 Hz operational current rated value 1.6 A 	installation altitude at height above sea level maximum	2 000 m
 during storage during transport 50 +80 °C relative humidity during operation 10 95 % Main circuit number of poles for main current circuit adjustable current response value current of the current-dependent overload release operating voltage rated value at AC-3 rated value maximum at AC-3 rated value maximum eat AC-3e rated value maximum operating frequency rated value operational current rated value 1.6 A 	ambient temperature	
 during transport relative humidity during operation 10 95 % Main circuit number of poles for main current circuit adjustable current response value current of the current-dependent overload release operating voltage rated value at AC-3 rated value maximum eat AC-3e rated value maximum operating frequency rated value operating frequency rated value operational current rated value 1.6 A 	during operation	-20 +60 °C
relative humidity during operation 10 95 % Main circuit number of poles for main current circuit adjustable current response value current of the current-dependent overload release operating voltage • rated value • rated value maximum 690 V • at AC-3 rated value maximum 690 V operating frequency rated value 50 60 Hz operational current rated value 1.6 A	during storage	-50 +80 °C
number of poles for main current circuit adjustable current response value current of the current- dependent overload release operating voltage • rated value • at AC-3 rated value maximum • at AC-3e rated value maximum operating frequency rated value operational current rated value 1.1 1.6 A 1.1 1.6 A 4.1 1.6 A 690 V 690 V 100 Departing frequency rated value 100 Departing frequency rated v	during transport	-50 +80 °C
number of poles for main current circuit adjustable current response value current of the current- dependent overload release operating voltage • rated value • at AC-3 rated value maximum • at AC-3e rated value maximum operating frequency rated value operational current rated value 1.1 1.6 A 1.1 1.6 A 20 690 V • at AC-3e rated value maximum 690 V operational current rated value 1.6 A	relative humidity during operation	10 95 %
adjustable current response value current of the current- dependent overload release operating voltage • rated value • at AC-3 rated value maximum • at AC-3e rated value maximum operating frequency rated value operational current rated value 1.1 1.6 A 1.1 1.6 A 1.1 1.6 A	Main circuit	
dependent overload release operating voltage • rated value	number of poles for main current circuit	3
 rated value at AC-3 rated value maximum at AC-3e rated value maximum 690 V operating frequency rated value operational current rated value 1.6 A 		1.1 1.6 A
 at AC-3 rated value maximum at AC-3e rated value maximum 690 V operating frequency rated value operational current rated value 1.6 A operational current 	operating voltage	
at AC-3e rated value maximum 690 V operating frequency rated value 50 60 Hz operational current rated value 1.6 A operational current	rated value	20 690 V
operating frequency rated value 50 60 Hz operational current rated value 1.6 A operational current	• at AC-3 rated value maximum	690 V
operational current rated value 1.6 A operational current	at AC-3e rated value maximum	690 V
operational current	operating frequency rated value	50 60 Hz
	operational current rated value	1.6 A
• at AC-3 at 400 V rated value 1.6 A	operational current	
	• at AC-3 at 400 V rated value	1.6 A

at AC-3e at 400 V rated value	1.6 A
operating power	
• at AC-3	
— at 230 V rated value	0.3 kW
— at 400 V rated value	0.55 kW
— at 500 V rated value	0.8 kW
— at 690 V rated value	0.8 kW
• at AC-3e	
— at 230 V rated value	0.3 kW
— at 400 V rated value	0.55 kW
— at 500 V rated value	0.8 kW
— at 690 V rated value	0.8 kW
operating frequency	0.0 (1)
• at AC-3 maximum	15 1/h
at AC-3e maximum	15 1/h
Auxiliary circuit	13 1/11
number of CO contacts for auxiliary contacts	0
Protective and monitoring functions	
product function	
ground fault detection	No
phase failure detection	Yes
trip class	CLASS 10
design of the overload release	thermal
maximum short-circuit current breaking capacity (Icu)	
 at AC at 240 V rated value 	100 kA
 at AC at 400 V rated value 	100 kA
 at AC at 500 V rated value 	100 kA
at AC at 690 V rated value	2 kA
operating short-circuit current breaking capacity (Ics) at AC	
• at 240 V rated value	100 kA
• at 400 V rated value	100 kA
• at 500 V rated value	100 kA
• at 690 V rated value	2 kA
response value current of instantaneous short-circuit trip unit	21 A
UL/CSA ratings	
full-load current (FLA) for 3-phase AC motor	
at 480 V rated value	1.6 A
at 600 V rated value	1.6 A
yielded mechanical performance [hp]	
• for single-phase AC motor	
— at 230 V rated value	0.1 hp
for 3-phase AC motor	·····
— at 460/480 V rated value	1 hp
— at 575/600 V rated value	0.8 hp
	ν.ο τιρ
Short-circuit protection	Von
product function short circuit protection	Yes
design of the short-circuit trip	magnetic
design of the fuse link for IT network for short-circuit protection of the main circuit	
• at 240 V	none required
• at 400 V	gL/gG 20 A
• at 500 V	gL/gG 20 A
• at 690 V	gL/gG 20 A
Installation/ mounting/ dimensions	g=g = 0 / (
	any.
mounting position	any
fastening method	screw and snap-on mounting onto 35 mm DIN rail according to DIN EN 60715
height	90 mm
width	45 mm
depth	75 mm
required spacing	
 for grounded parts at 400 V 	

— downwards	20 mm
— upwards	20 mm
— at the side	9 mm
• for live parts at 400 V	
— downwards	20 mm
— upwards	20 mm
— at the side	9 mm
for grounded parts at 500 V	·
— downwards	20 mm
— upwards	20 mm
— at the side	9 mm
• for live parts at 500 V	3 11111
	20 mm
— downwards	20 mm
— upwards	20 mm
— at the side	9 mm
for grounded parts at 690 V	
— downwards	20 mm
— upwards	20 mm
— backwards	0 mm
— at the side	9 mm
— forwards	0 mm
 for live parts at 690 V 	
— downwards	20 mm
— upwards	20 mm
— backwards	0 mm
— at the side	9 mm
— forwards	0 mm
Connections/ Terminals	
type of electrical connection	
for main current circuit	screw-type terminals
arrangement of electrical connectors for main current circuit	Top and bottom
type of connectable conductor cross-sections	
• for main contacts	
— solid or stranded	2x (0,5 1,5 mm²), 2x (0,75 2,5 mm²), 2x (1 4 mm²)
 finely stranded with core end processing 	2x (0.5 1.5 mm²), 2x (0.75 2.5 mm²)
type of connectable conductor cross-sections	
for auxiliary contacts	
— solid or stranded	2x (0.5 1.5 mm²), 2x (0.75 2.5 mm²)
tightening torque	
for main contacts with screw-type terminals	0.8 1.2 N·m
for auxiliary contacts with screw-type terminals	0.8 1.2 N·m
size of the screwdriver tip	Pozidriy size 2
design of the thread of the connection screw	T VEIGHT VIEW E
for main contacts	M3
Safety related data	IVIO
B10 value	E 000
with high demand rate according to SN 31920	5 000
proportion of dangerous failures	50.0/
with low demand rate according to SN 31920 with high demand rate according to SN 31920	50 %
with high demand rate according to SN 31920	50 %
failure rate [FIT]	
with low demand rate according to SN 31920	50 FIT
protection class IP on the front according to IEC 60529	IP20
touch protection on the front according to IEC 60529	finger-safe, for vertical contact from the front
display version for switching status	Rocker switch
Certificates/ approvals	
General Product Approval	For use in hazardous locations











Declaration of Conformity

Test Certificates

Marine / Shipping





Type Test Certificates/Test Report

Special Test Certific-<u>ate</u>





Marine / Shipping

other











Confirmation

other

Railway

Miscellaneous



Special Test Certificate

Siemens has decided to exit the Russian market (see here).

https://press.siemens.com/global/en/pressrelease/siemens-wind-down-russian-business

Siemens is working on the renewal of the current EAC certificates.

Please contact your local Siemens office on the status of validity of the EAC certification if you intend to import or offer to supply these products to an EAC relevant market (other than the sanctioned EAEU member states Russia or Belarus).

Information on the packaging

https://support.industry.siemens.com/cs/ww/en/view/109813875

Information- and Downloadcenter (Catalogs, Brochures,...)

https://www.siemens.com/ic10

Industry Mall (Online ordering system)

https://mall.industry.siemens.com/mall/en/en/Catalog/product?mlfb=3RV1011-1AA10

Cax online generator

http://support.automation.siemens.com/WW/CAXorder/default.aspx?lang=en&mlfb=3RV1011-1AA10

Service&Support (Manuals, Certificates, Characteristics, FAQs,...)

https://support.industry.siemens.com/cs/ww/en/ps/3RV1011-1AA10

Image database (product images, 2D dimension drawings, 3D models, device circuit diagrams, EPLAN macros, ...)

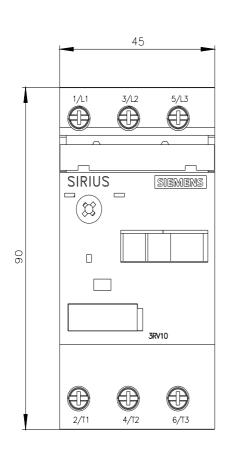
http://www.automation.siemens.com/bilddb/cax_de.aspx?mlfb=3RV1011-1AA10&lang=en

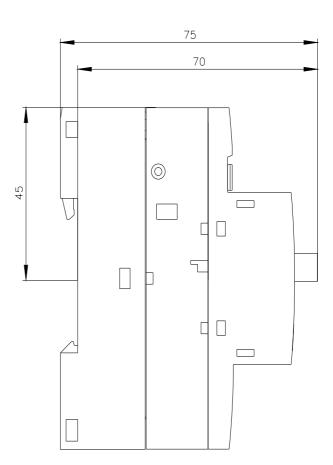
Characteristic: Tripping characteristics, I2t, Let-through current

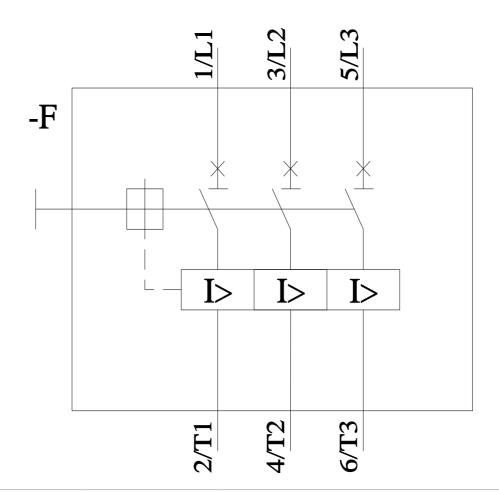
https://support.industry.siemens.com/cs/ww/en/ps/3RV1011-1AA10/char

Further characteristics (e.g. electrical endurance, switching frequency)

http://www.automation.siemens.com/bilddb/index.aspx?view=Search&mlfb=3RV1011-1AA10&objecttype=14&gridview=view1







last modified: 11/21/2022 🖸

